


JDZTCD6030 BLACK

SHILA STONE ZERO THRESHOLD CENTER DRAIN SHOWER BASE



MATTE BLACK FINISH	GLOSS BLACK FINISH
JDZTCD6030MB	JDZTCD6030GB

DESCRIPTION:

- Zero threshold shower base (No tiling flange)
- Made from Shila Stone cast resin
- Stain, scratch and crack resistance
- Hygienic material
- Textured bottom for anti-slip purposes
- Center drain location
- 12ft. tiling flange included (it can be installed as
- a single, double, triple and zero threshold base.)
- Made in Canada
- Complies with CSA & IAPMO standards



ENVIRO SEAL











ADA COMPLIANT



ADA compliant when product is installed flush to the floor for easy roll-in access for wheelchair.

SHIPPING INFORMATION:

• Lenght: 62" / 1575mm

• **Net Weight:** 66 kg / 145 lbs

• Width: 34" / 864mm

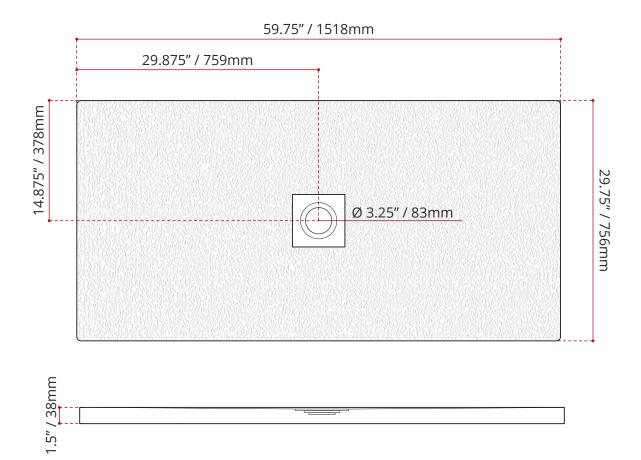
• **Gross Weight:** 71 kg / 157 lbs

• Height: 5" / 127mm






SHILA STONE ZERO THRESHOLD CENTER DRAIN SHOWER BASE



TILING FLANGE SPEC



DISCLAIMER:

Measurements may vary ± 1/4" (Diagram Not to scale)



JDZTCD6030 BLACK

SHILA STONE ZERO THRESHOLD CENTER DRAIN SHOWER BASE

JADE SHOWER BASE CUTTING OPTIONS

If exposed edges of the shower (those that are not sitting up against a wall) are being cut, please note that the edge will not be finished. The customer can purchase a touch-up kit to finish on site, or Valley can factory-finish at an additional cost. (Please speak to a Valley representative for further information.)

