

## JDZTOD6030 BLACK

SHILA STONE ZERO THRESHOLD OFF-SET DRAIN SHOWER BASE



MATTE BLACK FINISH	GLOSS BLACK FINISH
JDZTOD6030MB	JDZTOD6030GB

### **DESCRIPTION:**

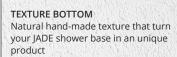
- Zero threshold shower base (No tiling flange)
- Made from Shila Stone cast resin
- Stain, scratch and crack resistance
- Hygienic material
- Textured bottom for anti-slip purposes
- Off-set drain location
- 12ft. tiling flange included (it can be installed as
- a single, double, triple and zero threshold base.)
- Made in Canada
- Complies with CSA & IAPMO standards



ENVIRO SEAL









### **ADA COMPLIANT**



ADA compliant when product is installed flush to the floor for easy roll-in access for wheelchair.

### SHIPPING INFORMATION:

• Lenght: 62" / 1575mm

• **Net Weight:** 66 kg / 145 lbs

• Width: 34" / 864mm

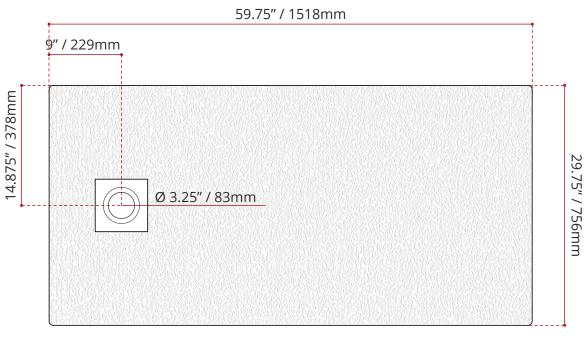
• Gross Weight: 71 kg / 157 lbs


• Height: 5" / 127mm



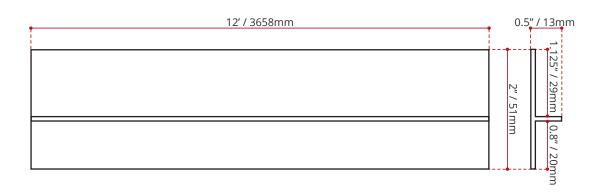


# JDZTOD6030 BLACK SHILA STONE ZERO THRESHOLD OFF-SET DRAIN SHOWER BASE





### **TILING FLANGE SPEC**



### **DISCLAIMER:**

Measurements may vary ± ¼" (Diagram Not to scale)



## JDZTOD6030 BLACK

SHILA STONE ZERO THRESHOLD OFF-SET DRAIN SHOWER BASE

### **JADE SHOWER BASE CUTTING OPTIONS**

If exposed edges of the shower (those that are not sitting up against a wall) are being cut, please note that the edge will not be finished. The customer can purchase a touch-up kit to finish on site, or Valley can factory-finish at an additional cost. (Please speak to a Valley representative for further information.)

