

SDTCD66301

DOUBLE THRESHOLD CENTER DRAIN SHOWER BASE




Valley's double threshold, center drain acrylic shower bases are meant to be installed a corner setting. All acrylic shower bases have been redesigned with a minimal 3" threshold. Valley's acrylic shower bases are made at our facility in Mission, BC (Canada) out of high gloss, crack-resistant acrylic.

DESCRIPTION:

- Double Threshold / Opening
- White Finish
- Left or right hand threshold opening
- Center Drain

30" / 762mm

- High gloss / Crack-resistant acrylic.
- · Made in Canada.
- · Complies with CSA & IAPMO standards.



CUSTOMIZE YOUR SHOWER BASE ALL UPCHARGE OPTIONS ARE MADE TO ORDER - NO REFUND - NO RETURN

AVAILABLE CUSTOMIZATION OPTIONS	MODEL No.
TEXTURED BOTTOM	C4
DOUBLE TILING FLANGE	С5
TEXTURED BOTTOM + DOUBLE TILING FLANGE	C45

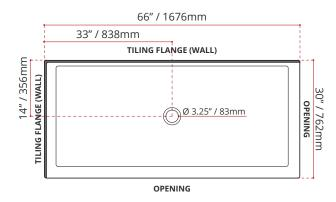
SHIPPING INFORMATION:

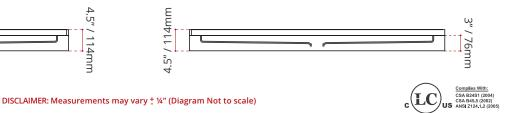
- Length: 68" / 1727mm
- Net Weight: 30 kg / 66lbs
- Width: 34" / 864mm

- Height: 8" / 203mm
- Gross Weight: 35 kg / 77lbs



(RIGHT HAND THRESHOLD OPENING)





66" / 1676mm 33" / 838mm TILING FLANGE (WALL) OPENING Ø 3.25" / 83mm OPENING

SDTCD6630L1

(LEFT HAND THRESHOLD OPENING)

4.5" 3" / 76mm / 114mm

website: www.valleyacrylic.com • E-mail: customerservice@valleyacrylic.ca • customer service call Toll Free: 1.877.398.8827 • Fax: +1.604.820.0124

4" / 356mm

TILING FLANGE (WALL)