SSTLD72321



SINGLE THRESHOLD LINEAR DRAIN SHOWER BASE

COLOUR OPTIONS ARE MADE TO ORDER - NO REFUND - NO RETURN -



CUSTOMIZE YOUR SHOWER BASE

ALL UPCHARGE OPTIONS ARE MADE TO ORDER - NO REFUND - NO RETURN

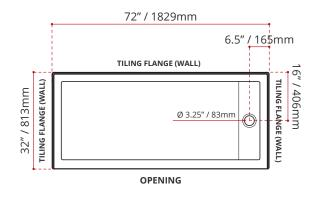
AVAILABLE CUSTOMIZATION OPTIONS	MODEL No.
TEXTURED BOTTOM	C4
DOUBLE TILING FLANGE	C5
TEXTURED BOTTOM + DOUBLE TILING FLANGE	C45


SHIPPING INFORMATION:

- Length: 74" / 1880mm
- Net Weight: 35 kg / 77lbs
- Width: 34" / 864mm
- Gross Weight: 40 kg / 88lbs
- Height: 8" / 203mm



(RIGHT HAND DRAIN LOCATION)



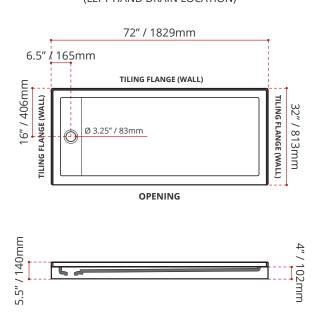


LEFT HAND DRAIN LOCATION SHOWN Product images are for illustration purposes only. Actual product(s) may vary.

Valley's single threshold, offset linear drain acrylic shower bases are meant to be installed in an alcove setting. A white drain cover is included with every purchase. Valley's acrylic shower bases are made out of high gloss, crack-resistant acrylic.

DESCRIPTION:

- Single Threshold / Opening
- White finish
- Off-set Drain location
- · Default white linear drain cover included
- High gloss / Crack-resistant acrylic
- Made in Canada
- · Complies with CSA & IAPMO standards.



DISCLAIMER: Measurements may vary ±1/4" (Diagram Not to scale)

website: www.valleyacrylic.com • E-mail: customerservice@valleyacrylic.ca • customer service call Toll Free: 1.877.398.8827 • Fax: +1.604.820.0124

SSTLD7232L1 (LEFT HAND DRAIN LOCATION)