

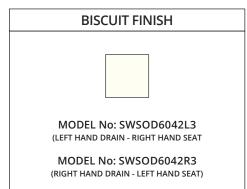
SWSOD60421

SHOWER BASE WITH SEAT

LEFT HAND DRAIN LOCATION SHOWN Product images are for illustration purposes only. Actual product(s) may vary.

COLOUR OPTION

COLOUR OPTIONS ARE MADE TO ORDER - NO REFUND - NO RETURN -



Valley's single threshold, offset drain acrylic shower base with seat is meant to be installed in an alcove setting. This base features a built-in 17" high seat for the utmost comfort. Valley's acrylic shower bases are made at our facility in Mission, BC (Canada) out of high gloss, crack-resistant acrylic. Complies with CSA & IAPMO standards.

DESCRIPTION:

- · Single Threshold / Opening
- White finish
- Off-set Drain location
- Integral seat
- High gloss / Crack-resistant acrylic
- · Made in Canada
- Complies with CSA & IAPMO standards.

CUSTOMIZE YOUR SHOWER BASE

ALL UPCHARGE OPTIONS ARE MADE TO ORDER - NO REFUND - NO RETURN

AVAILABLE CUSTOMIZATION OPTIONS	MODEL No.
TEXTURED BOTTOM	C4
DOUBLE TILING FLANGE	C5
TEXTURED BOTTOM + DOUBLE TILING FLANGE	C45

SHIPPING INFORMATION:

• Lenght: 62" / 1575mm

• Net Weight: 37.5 kg / 83 lbs.

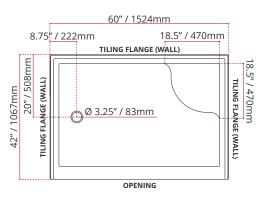
• Width: 48" / 1219mm

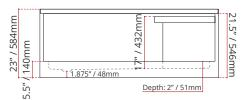
• Gross Weight: 40 kg / 88.2 lbs.

• Height: 26" / 660mm

SWSOD6042L1

(LEFT HAND DRAIN LOCATION - RIGHT HAND SEAT)
DRAIN WILL ALWAYS BE OPPOSITE SIDE FROM SEAT





SWSOD6042R1

(RIGHT HAND DRAIN LOCATION - LEFT HAND SEAT)
DRAIN WILL ALWAYS BE OPPOSITE SIDE FROM SEAT

